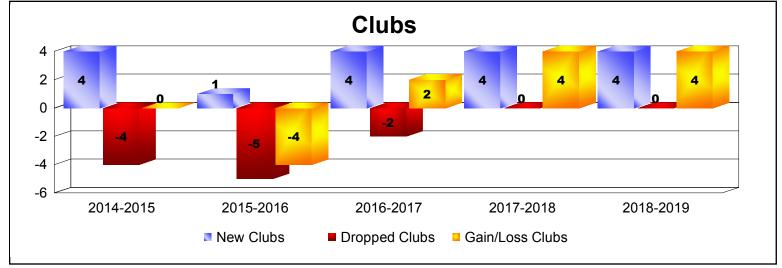
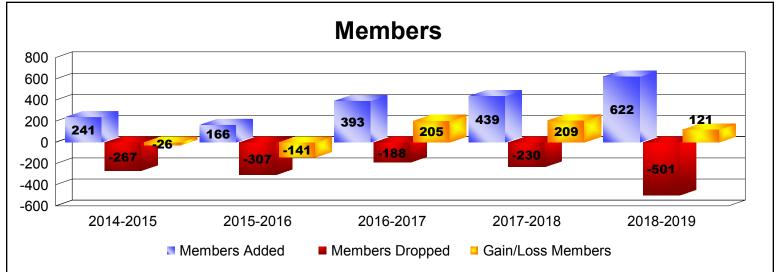
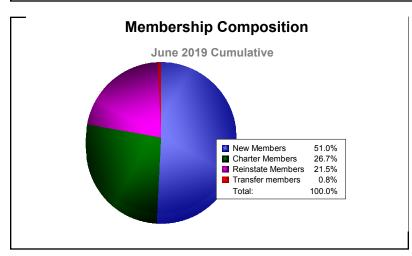
District LA 4

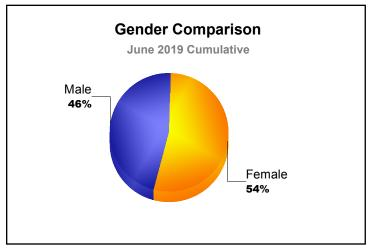
As of June 2019 Cumulative

| Year | New Clubs | Dropped Clubs | Gain/ Loss Clubs | New Members | Charter Members | Reinstate Members | Transfer Members | Total Member Added | Total Members Dropped | Gain/ Loss Members |
|-----------|--------------|------------------|------------------------|----------------|--------------------|----------------------|---------------------|--------------------------|-----------------------------|--------------------------|
| 2014-2015 | 4 | -4 | 0 | 107 | 110 | 22 | 2 | 241 | -267 | -26 |
| 2015-2016 | 1 | -5 | -4 | 120 | 32 | 8 | 6 | 166 | -307 | -141 |
| 2016-2017 | 4 | -2 | 2 | 233 | 106 | 49 | 5 | 393 | -188 | 205 |
| 2017-2018 | 4 | 0 | 4 | 315 | 106 | 6 | 12 | 439 | -230 | 209 |
| 2018-2019 | 4 | 0 | 4 | 317 | 166 | 134 | 5 | 622 | -501 | 121 |
| Average | 3 | -2 | 1 | 218 | 104 | 44 | 6 | 372 | -299 | 74 |









MBR0065 Page 1 of 1 10/3/2019 3:07:39PM